

Website: ijetms.in Issue: 5 Volume No.6 Aug-Sept – 2022 **DOI:10.46647/ijetms.2022.v06i05.101 ISSN: 2581-4621** 

# **Detecting Cyber Attacks by Applying MachineLearning Techniques**

# Vangasam Mounika<sup>1</sup>, B.Reddemma<sup>2</sup>

<sup>1</sup>M.Tech Student, Dept. of CSE, Golden Valley Integrated Campus, Madanapalli, Andhra Pradesh ,India


<sup>2</sup>Asst. Professor, Dept. of CSE, Golden Valley Integrated Campus, Madanapalli, Andhra Pradesh ,India

#### **Abstract**

Because of the growth in cloud services, the growing number of web applications customers, and modifications to network infrastructure that connects devices running several operating systems, cyber security is facing new challenges. For this reason, network security components, sensors and insurance conspiracies must also be developed to meet the needs and concerns of the customers in order to combat new threats. In this post, we focus on combating application layer cyber assaults, which are rankedas the most dangerous threats and the most important test for network and cyber security. Most of this essay focuses on machine learning as a method to cope with model normal use and to detect cyber threats. Chart-based division technique and dynamic programming were used in order to obtain examples in the form of Perl Compatible Regular Expressions (PCRE) ordinary expressions. Information is gathered through HTTP requests made by the client to a web worker, which is used in the model. Using the CSIC 2010 HTTP Dataset, we've been able to demonstrate the effectiveness of our approach.

#### 1. Introduction

The number of safety incidents disclosed across the globe has risen in recent years. There has been a significant rise in the number of assaults reported by public CERTs (such as CERT Poland [1]). On the other hand, according to a study [1], there were 1082 incidents in 2012, which is an increase of nearly 80 percent over 2011. This is mostly because of malware and phishing. Cell phone users, who make up a large percentage in the population of interface from anywhere terminals, are responsible for a growing number of incidents that challenge the normal security boundaries of an organisation. It's also worth noting that the so-called BYOD (bring your own device [4]) trend exposed the traditional security of many organisations to new and emerging threats. Many malwares nowadays, such as ZITMO (Zeus In The Mobile), don't concentrate on the cell phone itself, but rather on gathering information about the customers, their private information, and gaining access to remote services, such as banks and online services. An important number of episodes have been made public as a result of the internet media's massive reach. As a result of this trend, a wide variety of malwares and viruses are disseminated more quickly. As SophosLabs [2] reported in 2013, botnets have become more widespread, tough, and covered, and they are hunting down some dangerous new targets. Since small and medium businesses have adapted cloud services and SaaS, a significant test for network security arises. Such companies store, maintain track of, and transmit important information using an outsider foundation where traditional test marks cannot be transmitted. This pattern is connected with lawbreakers who view cloud assaults as a way to increase their profits, because they only need to 'hack one to hack them all' to achieve this. Others, including assaults on online programmes to segregate information or distribute spiteful code, have remained puzzling for a long time. By hacking into legitimate web workers, cybercriminals are able to steal information and repurpose their malicious code. According to Kaspersky Lab [13], assaults against online apps account for more than a third of all incidents [14]. According to the OWASP (Open



DOI:10.46647/ijetms.2022.v06i05.101 ISSN: 2581-4621

Web Application Security Project) list of the top 10 most fundamental threats to web application security, "Infusion" (which includes SQL, OS, and LDAP infusions) is a major vulnerability [5]. Components, such as easy exploitability and severe impact of potential assaults, are cited as the most important. Attackers utilise a simple book to infiltrate the chosen mediator with malicious linguistic code, thus almost any source of knowledge may be used as a vector for the assault. It is possible for a successful infusion to produce real consequences, such as information misfortunes, debasement and the lack of accountability. Pervasiveness is represented as normal, and perceptibility is characterised as normal [5]. As a result, the focus of this paper is on differentiating between application layer threats that arise. Most of this article's focus is on the suggestion of a machine-learning approach to show normal use and detect cyber assaults.




FIG. 1. The attack vectors in Western Europe and North America in the first half of 2012

# 2. Methods of cyber threat detection using machine learning

Cyber attack detection techniques fall into two categories: signature-based and inconsistency-based. In both cases, machine learning techniques are used. Automated algorithms have been used to create markings that can differentiate between the spiteful code and its behaviour in recent years. Calculations such as Network-based Signature Generation (NSG) [6], Length-based Signature Generation (LSEG) [7] and F-Sign [8] are used to extract markings from polymorphic worms quickly and efficiently. F-Sign concentrates the mark on the code of an infected parasite, whereas the F-Sign focusses on the code of parasites which use the "cradle flood assault" (such mark can be utilised to recognise and prevent the worm from spreading). SA (Semantic Aware [9]) is a writing computation that is designed to detect malicious software based on the amount of organisation traffic it generates. Even when the traffic is clamorous, such setups may accurately identify harmful behaviour [9]. Phenomena-based techniques for detecting cyber attacks often build a model that represents normal and unexpected behaviour of organisation communications. There are three types of computations that are used in these techniques, namely unassisted, semi-directed and administered. If you're doing solo learning, you're likely to use grouping methods that modify computations such as k-implies or fluffy c-means, QT, and SVM. In general, the grouped organisation traffic built up using the mentioned methods needs a decision as to whether a particular group should be displayed as toxic or not. In unadulterated solo computations, the most important groupings are considered to be average. As a result, network events that occur are frequently undetectable. There will come a day when we must decide which group is really unique. To create a traffic model using controlled machine learning techniques, you'll need to go through around one learning step. A lot of the training takes place off-line, on a network that has been meticulously prepared (and cleaned). In order to identify network attacks, a variety of directed peculiarity-based arrangements have been developed that adapt a broad range of machine learning methods. Attack

UPEMS, I

Website: ijetms.in Issue: 5 Volume No.6 Aug-Sept – 2022 **DOI:10.46647/ijetms.2022.v06i05.101 ISSN: 2581-4621** 

detection is usually divided into two phases - a vector extraction and a computation learning stage. If you have a look at [18], for example, the authors modified their information hypothesis to identify cyberattacks. Entropy and information acquisition are used to measure the entropy and information acquisition. We used a straight classifier to detect the anomalies in the data set, and it worked well. Researchers at used k-NN classifiers and working framework events (such as the number of cycle openings and framework calls) to identify unusual use patterns in a study published in [19]. SYN Flooding, U2R (unauthorised access to neighbourhood super client) and R2L (far away to neighbourhood) threats were identified using k-NN classifiers using KDD Cup'99 datasets in [20]. We've been using a combination of classifiers and nueral networks in [21]. [...] The authors of [22] improved the detection of Denial-of-Service (DoS) attacks. The Naive Bayes classifier was created based on the element vectors, which included different User Datagram Protocol (UDP) and Transmission Control Protocol (TCP) bundles and their sizes. It has also been shown that Discrete Wavelet Transform and Matching Pursuit may successfully be used to calculate highlights depending on various organisational boundaries [23]. Application layer assaults (such as SQL Injection Attacks) were detected using the chi-square measurement in [24]. In order to identify DoS and application layer attacks, further developed devices such as Hidden Markov Models were used [25]. Aside from cyber-attack detection, neural networks are also widely used in the field of artificial intelligence. In [26], for example, the RBF neural networks were used to detect anomalies in network traffic. Using neural networks, [27] was able to differentiate between UDP flooding assaults and other attacks. Additional adjustments have been made to the SVM-based techniques for a more organised assault detection. If you look at the work of [28], the developers combined SVM with DR (Dissimilarity Representation) in order to cope with perceived DDoS, R2L, and U2R assaults. Using the KDD Cup'99 statistics, the approach was evaluated. A severe set hypothesis and semi- managed learning are also included into the writing process, as are other configurations. For example, in [29], the authors changed the heredity calculation for strangeness identification to make it more effective. Learned practises are summarised in rules that describe both common and unusual behaviours in organisation traffic streams. In order to test the calculation's accuracy, DARPA data was used. As well as the source and destination IP addresses, the component vector included the duration of the TCP association as well as the amount of information that was transferred. To identify SQL Injection Attacks, [30] has used hereditary calculation and the relationship method.

### 3. Proposed Method

Adapting the AI perspective is the approach that has been suggested. These marks are required to build up a model boundary for a typical application behaviour during learning. A graph-based method is proposed for the creation of standard HTTP requests submitted by customers to the web application. When the graph G=(V,E) has vertices vi and edges (vi,vi)E, it is an undirected graph with vertices vi and edges (vi,vj). Each of the vertices in the structure corresponds to an HTTP (HTTP Request boundaries). "GET http://url.address type, URL, param1=value1&param2=value2" is an example of an HTTP GET request. There is a non-negative percentage of the difference between vertex vi and vertex vj assigned to each edge (vi,vj). Difference is also known as edge heaviness and is represented as w(vi,vj). Below is a description of the technique used to determine the divergence between two HTTP requests. A graph division is used to construct the arrangement of customary expressions that demonstrate the normal HTTP demand. Vertices that are extremely comparable are assigned a similar portion. In this case, C1 is the number of components, and Ck is the total number of components. It is at this point that all of the Ci segments are demoted to the status of anordinary articulation. To calculate graph division, we use a technique similar to Pedro Felzenszwalb's [15] approach. Using a graph G=(V,E) with n vertex and m edges as input, the computation produces division components S= (C1,...,Cr). The following stages are



HETMS, I

Website: ijetms.in Issue: 5 Volume No.6 Aug-Sept – 2022 **DOI:10.46647/ijetms.2022.v06i05.101 ISSN: 2581-4621** 

included in the calculation:

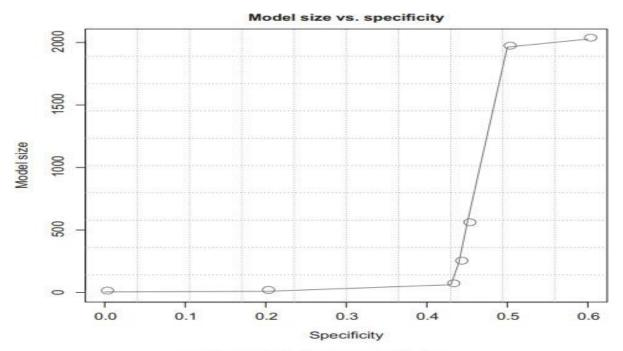


Fig. 2. Model size vs. specificity.

- 1. For each (vi,vj)∈E register edgeload s w(uni queness between vertices vi and vj).
- 2. Sort edges ascendingly as indicated by their loads w esteems.
- 3. Start with division S0, where every vertex v is relegated to its own part.
- 4. Repeat over the arranged arrangement of edges for q=1,...,m and perform following advances:
- 5. Return Sm as a division result S.

According to the suggested method, the division components S are the ordinary articulations, as explained in Section 3.3. In other words, we'll likely collect the most common HTTP requests and answer them with a single example. True to its origins, the computation may be easily modified for different kinds of printed information such as various log documents produced by the programme or data sets and isn't only limited to HTTP.

## **Estimating dissimilarities between two components**

The Needleman–Wunsch [16] computation is often used in bioinformatics to find the optimal (in terms of specified cost work) arrangement of two proteins (or nucleotide) successions. When it comes to text groups, the calculation tends to work well since it can be easily modified. Contextual arrangement is an efficient method to find the relationship between two successions while ensuring that the request for buildups in each arrangement isn't altered. As a result of this, we include a new metric D in the equation to standardise the score assessing the arrangement of the two successions (3.1). Right-hand characteristics in (3.1) refer to a score diagram where "match" indicates an honour



Website: ijetms.in Issue: 5 Volume No.6 Aug-Sept – 2022 DOI:10.46647/ijetms.2022.v06i05.101 ISSN: 2581-4621

for the buildup to-buildup match, "hole" shows a buildup to-nothing game while penalty is just a random assortment.

### **Customary articulations**

If you have two content arrangements that have been modified, you may use them to create a standard articulation that will work with the two groups that you have. From the result of the Needleman—unsch calculation, the normal articulation is obtained (see Figure 3). "Regex" (also known as "regexp") is a collection of exacting and meta-characters that have a unique significance. A string of stringent letters (careful words in common speech), while holes and crisscrosses are collected to create the appropriate example, is used to address and address the buildup to buildup matches from the Needleman—Wunsch calculation yield (a type of a trump card).

## 4. Description of the dataset

As a starting point, CSIC's 2010 [17] data set was used. A large number of HTTP convention dumps may be found in it. Dump data is formatted according to the HTTP/1.1 convention (RFC 2616) and contains information about HTTP methods (GET, POST, PUT, and so on), User-Agent (name of the customer web programme), HTTP header boundaries (for example reserve control, acknowledge charset, etc. ), treats, and payload (trait esteems are formatted as KEY=VALUE). HTTP demand from the CSIC'10 dataset is shown in an example. CSIC (Spanish Research Public CouncilInformation )'s Security Institute developed the dataset, which includes the produced traffic to an online company web application. As a result, the information was divided into three categories: unique, prepared, and ordinary. There are more than 36,000 typical solicitations and 25,000 aberrant ones. Oddly, the solicitations refer to a broad range of use-layer attacks such as SQL infusion and support flood as well as data collecting and records disclosure, CRLF injection and XSS. Other anomalies include solicitations that concentrate on hidden (or unavailable) assets. When dealing with this group of issues, some models include client requests for: design records, default papers, or meeting ID in URL (manifestations of a HTTP meeting assume control over endeavor). Encouraging requests whose limits don't make sense (for example, a telephone number composed of letters) are also considered strange. They may not be malicious, but they aren't typical of the web service, as the authors of the dataset made clear. According to the information provided by the authors, there is no alternative publicly available dataset addressing the problem of web attack location. Many of the actual attacks aren't included in databases like DARPA or KDD'99.

## 5. Experimental set-up and results

Exploratory results are described and explained in this section. By using conventional detection (real positives), false positive rates, and ROC curves, the technique feasibility is assessed (beneficiary working qualities). It was decided to use the 10-crease cross-approval test as a method of evaluation. Classifiers are developed for each overlap and evaluated. The results of all folds are calculated at the midway of the folds' lengths. The CSIC'10 dataset [31] was also examined using the technique provided by its authors. In the study, we compared two methods for constructing a traffic model that focuses on web workers. Figures 4 and 5 show the results of the ROC curve. The suggested method is unsuccessful when it sums up the whole traffic using a single model, as may be expected (see Figure 5). Even greater results may be achieved if the learning is conducted separately for each URL (for example, one model for each page with HTML structure) (94.5 percent of assault recognition also, 4.3 percent of bogus positives). The number of tests that were prepared for testing was in the range of 2000,4500>. One may see an increase in the percentage of true positives when 80 percent of the preparation tests are administered.

Website: ijetms.in Issue: 5 Volume No.6 Aug-Sept – 2022 DOI:10.46647/ijetms.2022.v06i05.101 ISSN: 2581-4621

## 6. Conclusion

To locate application layer attacks using artificial intelligence (AI) was suggested in this article. Graph-based division method and dynamic programming are used to obtain examples (in the form of PCRE standard articulations) for the model. In order to show the actual behaviour of the apps and to detect digital attacks, the usual articulations are used as a guide. Additionally, we presented the results that show how the suggested computation may effectively be used to locate application layer attacks.

#### References

- 1. Madala, S. R., Rajavarman, V. N., & Vivek, T. V. S. (2018). Analysis of Different Pattern Evaluation Procedures for Big Data Visualization in Data Analysis. In Data Engineering and Intelligent Computing (pp. 453-461). Springer, Singapore.
- 2. Madala, S. R., & Rajavarman, V. N. (2018). Efficient Outline Computation for Multi View Data Visualization on BigData. International Journal of Pure and Applied Mathematics, 119(7), 745-755.
- 3. Vivek, T. V. S., Rajavarman, V. N., & Madala, S. R. (2020). Advanced graphical-based security approach to handle hard AI problems based on visual security. International Journal of Intelligent Enterprise, 7(1-3), 250-266.
- 4. BYOD: Bring Your Own Device. http://www.vs.inf.ethz.ch/publ/papers/rohs-byod-2004.pdf
- 5. OWASP Top 10 2013. https://www.owasp.org/index.php/Top 10 2013-Top 10
- 6. NSG. <a href="http://www.ijcst.com/vol31/4/sridevi.pdf">http://www.ijcst.com/vol31/4/sridevi.pdf</a>
- 7. LESG. http://www.cs.northwestern.edu/~ychen/Papers/LESG-ICNP07.pdf
- 8. A. Shabtai, E. Menahem and Y. Elovici. F-Sign: automatic, function-based signature generation for malware, systems, man, and cybernetics, Part C: applications and reviews. Transactions on IEEE, 41, 494–508, 2011.
- 9. D. Kong, J. Gong, S. Zhu, P. Liu and H. Xi. SAS: semantics aware signature generation for polymorphic worm detection. International Journal of Information Security, 50, 1–19, 2011.
- 10. M. Sharma and D. Toshniwal. Pre-clustering algorithm for anomaly detection and clustering that uses variable size buckets. RecentAdvances in Information Technology, 515-519, 2012.
- 11. M. H. A. C. Adaniya, M. F. Lima, J. J. P. C. Rodrigues, T. Abrao and M. L. Proenca. Anomaly detection using DSNS and FireflyHarmonic Clustering Algorithm. Communications (ICC), 1183-1187, 2012.
- 12. J. Mazel, P. Casas, Y. Labit and P. Owezarski. Sub-space clustering, Inter-Clustering Results Association and anomaly correlation for unsupervised network anomaly detection. Network and Service Management (CNSM), 1–8, 24–28October 2011.
- 13. Kaspersky Security report. http://www.securelist.com/en/analysis/204792244/Thegeography-of-cybercrime-Western-Europeand-North-America
- 14. ESET threat report 12-2012. http://go.eset.com/us/resources/threat-trends/Global-ThreatTrends-November-2012.pdf
- 15. F. Felzenszwalb and P. Huttenlocher. Efficient graph-based image segmentation. International Journal of Computer Vision, 59, 167–181, September 2004.
- 16. B. Needleman Saul and D. Wunsch Christian A general method applicable to the search for similarities in the amino acid sequence of two proteins. Journal of Molecular Biology, 48, 443–453, 1970.
- 17. CSIC 2010 HTTP Dataset in CSV format. http://users.aber.ac.uk/pds7/csic\_dataset/csic 2010 http.html
- 18. Z. Zhang, J. Li, C. Manikopoulos, J. Jorgenson and J. Ucles. HIDE: a hierarchical network

Website: ijetms.in Issue: 5 Volume No.6 Aug-Sept – 2022 DOI:10.46647/ijetms.2022.v06i05.101 ISSN: 2581-4621

intrusion detection system using statistical preprocessing and neural network classification. In Proceeding of IEEE Workshop on Information Assurance and Security, 2001.

- 19. Adetunmbi Adebayo O., Falaki Samuel O., Adewale Olumide S. and K. Boniface. Network intrusion detection based on rough set and k-nearest neighbour. International Journal of Computing and ICT Research, 2, 60-66, 2008.
- 20. J. Ma and G. ZhongXu. Network anomaly detection using dissimilarity-based one-class SVM classifier. ICPPW '09. International Conference on Parallel Processing Workshops, 2009, 409–414, 22–25 September 2009.
- 21. M. Zmyslony, B. Krawczyk and M. Wozniak. Combined classifiers with neural fuser for spam detection. In: Herrero A. et al. (eds.), Advances in Intelligent Systems and Computing, Vol. 189, 245–252, Springer, 2012.
- 22. L. Feinstein, D. Schnackenberg, R. Balupari and D. Kindred. Statistical approaches to DDoS attack detection and response. In Proceedings DARPA Information Survivability Conference and Exposition, 2003, 1, 303–314, 2003.
- 23. M. Chora's, L. Saganowski, R. Renk and W. Hołubowicz. Statistical and signal-based network traffic recognition for anomaly detection. Expert Systems, 29, 232–245, 2012.
- 24. Y. Xie and S. Z. Yu. A novel model for detecting application layer DDoS attacks. In IMSCCS '06: Proceedings of the First International Multi-Symposiums on Computer and Computational Sciences Vol. 2 (IMSCCS'06). Washington, DC, USA: IEEE Computer Society, pp. 56–63, 2006.
- 25. Y. Qiao, X. W. Xin, Y. Bin and S. Ge. Anomaly intrusion detection method based on HMM. Electronics Letters, 38, 663–664, 2002.
- 26. R. Vijavasarathy, S. V. Raghavan and B. Ravindran. A system approach to network modeling for DDoS detection using a Naive Bayesian classifier, Communication Systems and Networks (COMSNETS), 2011 Third International Conference on, pp. 1–10, 4–8 Jan. 2011.
- 27. W. Hu, Y. Liao and V. R. Vemuri. Robust anomaly detection using support vector machines. In Proceedings of International Conference on Machine Learning, 2003.
- 28. P. Barthakur, M. Dahal and M. K. Ghose. A Framework for P2P Botnet Detection Using SVM. 2012 International Conference, Cyber-Enabled Distributed Computing and Knowledge Discovery (CyberC) pp.195–200, 10–12 October 2012.
- 29. W. Li. Using genetic algorithm for network intrusion detection. C. S. G. Department of Energy, Ed., pp. 1–8, 2004.
- 30. M. Chora's, R. Kozik, D. Puchalski and W. Hołubowicz. Correlation approach for SQL injection attacks detection. In: Herrero A. et al (eds.), Advances in Intelligent and Soft Computing, 189, 177-186, Springer, 2012.
- 31. H. Nguyen, C. Torrano-Gimenez, G. Álvarez, S. Petrovic and K. Franke. Application of the generic feature selection measure in detection of web attacks. In Proceedings of International Workshop in Computational Intelligence in Security for Information Systems (CISIS 11), LNCS 6694, pp. 25–32, 2011.